YEAR 7

FEES FOR 2024

ANNUAL SCHOOL FEE These funds go towards providing additional resources for students - e.g. library, performing arts, and outdoor furniture. This fee also helps to offset costs associated with improving the school environment.		\$90
TEXTBOOK & RESOURCE LICENCE FEE These funds are used to purchase new textbooks and digital access in all subjects as the resource.	need arises.	\$20
TECHNOLOGY FEE These funds are used to provide and maintain technology resources, including software programs, data projectors, laptops and a portable computer laboratory.		\$50
STUDENT IDENTITY CARD ID Ca (For administration and security purposes, each student is required to purchase a student)		\$6
CARNIVAL FEE		\$15
COURSE COSTS These fees provide additional materials to support the teaching and learning program. Funds provided by the government pay for major resource items.		
TECHNOLOGY - HOME ECONOMICS	\$90 (\$45 per s	emester)
TECHNOLOGY - INDUSTRIAL ARTS	\$80 (\$40 per se	emester)
MUSIC	\$15	
SPORT This fee is to pay for the Year 7 sports program which includes external sport programs.	\$40 (\$10 per Ter	m)
Apron - Home Economics Apron – Industrial Arts	\$10.00 \$10.00	
ADDITIONAL		
P&C Contribution	\$20 (Sem1) \$20 (Sem 2)	

(This is for students involved in this extracurricular activity)

INSTRUMENT HIRE (MUSIC)

Please note
These costs can be accepted in instalments at your convenience throughout the year

\$70 (per year)

YEAR 7

BOOK AND MATERIAL NEEDS FOR 2024

A HOMEWORK DIARY

ENGLISH

2 x 128 Page A4 exercise book I x Refillable display Folder Pens, Pencils, Eraser, 2xHighlighters Ruler, Scissors & Glue 16GB USB Flash Drive

SCIENCE

1 x 240 Page A4 Binder book Blue, Red & Black pen Lead Pencil, Coloured pencils Eraser, Sharpener Ruler, Scissors & Glue

HISTORY

1 x 96 Page exercise book Coloured Pencils Scissors & Glue

MUSIC

1 x 96 Page Music book (incl. manuscript)1 x Display Folder

PD/HEALTH/PE

Blue, Red & Black Pen Ruler, Scissors & Glue Sport shoes, Sport uniform

MATHEMATICS

1 x 240 Page Grid book Geometry Set, calculator Pens, Pencils, Eraser & Ruler Hard Plastic Textbook Cover (see fees list)

GEOGRAPHY

1 x 196 Page exercise book I x Display book Coloured pencils Scissors & Glue

LANGUAGES

1 x 96 Page exercise book Coloured Pencils Scissors & Glue

INDUSTRIAL ARTS - TECHNOLOGY

Fully enclosed Sturdy Leather Shoes Pencil 16 GB USB flash drive

Once fees are paid, students will receive a PPE Kit, consisting of Safety Glasses, Ear Plugs & Dust mask Apron - \$10.00 from School

Optional - PC laptop as per school specifications to run CAD Software Autodesk inventor

HOME ECONOMICS - TECHNOLOGY

Fully enclosed Sturdy Leather Shoes Coloured Pencils, Container Apron - \$10.00 from School 2x Tea Towels, Dishcloth, and Oven Mitts.

16 GB USB flash drive Optional – 96-page exercise book to develop a personal recipe book.

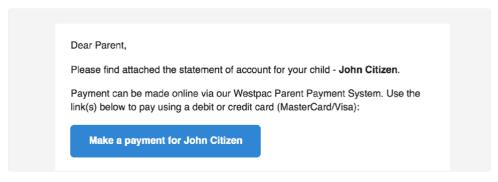


Statements of Account - Online Payment Guide

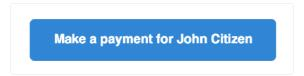
Macquarie Fields High School will be sending student statements of account & payment reminders directly to parents via email using a system called School Bytes. These statements include a link to make secure payment online through the Westpac Parent Online Payment (POP) system (Visa & Mastercard credit/debit cards accepted).

To make an online payment for your child(ren)'s school contributions, please follow the steps below:

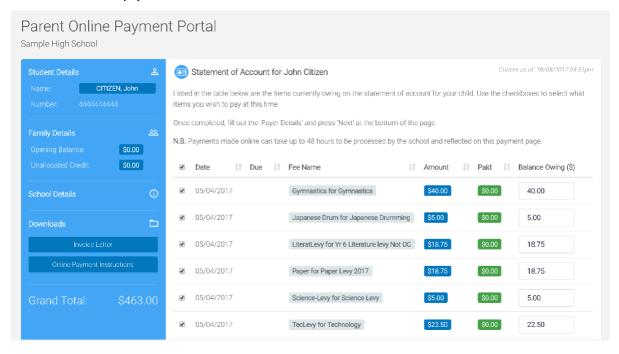
I. You will receive an email from the school's email address (macfields-h.school@det.nsw.edu.au) with the subject 'Student Statement of Account' or 'Payment Reminder'.



2. To make an online credit card payment, click the secure payment button in the email.



3. Once this button is clicked, you will be taken to a webpage on www.parentpayments.com.au. On this page, you will see a list of all currently outstanding items for your child. By default, all items are selected/ticked for payment.



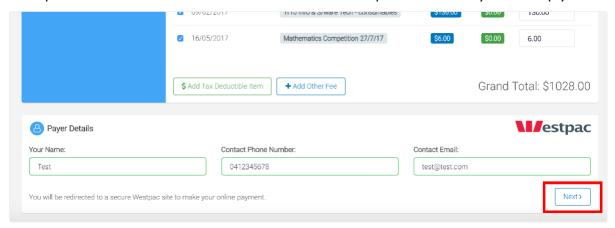
4. If you wish to change the amount you would like to pay for an item, enter the desired amount in the number field under the 'Balance Owing' column.

To not pay for a certain item, untick the checkbox in the left-hand column of the table next to the item you wish to remove.

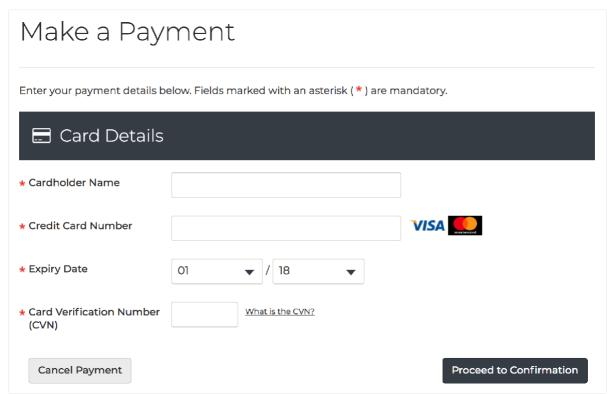


5. Once you have selected what items you wish to pay, enter your name, phone number and email address under 'Payer Details'. This allows the school to identify which parent/caregiver is making the payment.

Now, press the 'Next' button to be redirected to a secure Westpac site to finalise your online payment.



6. Once redirected to Westpac, you will see the following screen. Enter your credit card details into the appropriate text fields on this screen. Once completed, press the 'Proceed to Confirmation' button.



IF YOU REALISE YOU HAVE MADE A MISTAKE IN SELECTING WHAT ITEMS YOU WISH TO PAY ON THE PREVIOUS PAYMENT PORTAL SCREEN, PLEASE CLICK THE 'Cancel Payment' BUTTON.

7. You will then see a payment summary screen where you can confirm your details. When ready, press the button at the bottom of the page to confirm and make your online payment.

NOTE: To pay for another child in the family, return to the original email you received and click the payment button with the other child's name on it.

The payment button/link located within the email remains active for 12 months. This means that at any point within this time period you can use this link to see what items are currently owing for your family.

For information relating to the security & privacy of this service, please refer to the following webpage: https://education.nsw.gov.au/public-schools/going-to-a-public-school/media/all-files/School-Bytes-Student-Privacy-Information.pdf